

Specifications

Series 510

Wall/Vessel Lavatory Set

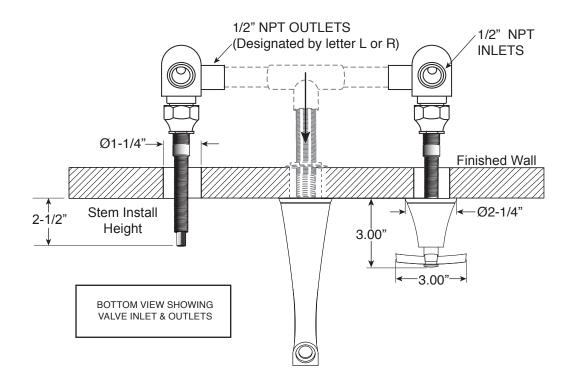
1.518207 (1.518207T - Trim Only)

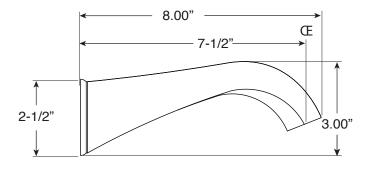
Lira Handle

16 pt.

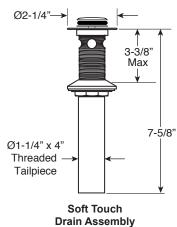
FEATURES:

- · All brass construction
- · Independent corner valves
- Includes soft touch drain w/overflow: P/N 18.11.052
- 1/4-turn ceramic disc valve cartridge.
- · Available in all finishes. Warranty varies according to finish selection.
- · Certified to meet or exceed the following codes and standards: ASME A112.18.1/CSAB 125.1-2012





Standard Wall Spout: 18.07.128



P/N: 18.11.052

Note: Measurements are subject to change. No responsibility is assumed for use of superseded or voided pages.