THREE WAY DIVERTER VALVE WITH SHUT OFF ROUGH-IN

FEATURES: 3XR000 - Brass construction - 4-Port 3 Way diverter valve

- Stop between functions

3XR100 / 3XR000

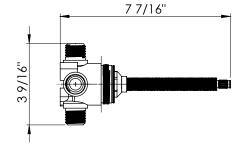
THE **Rubinet** FAUCET COMPANY

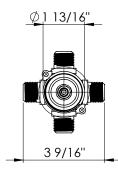
ASSEMBLY INSTRUCTION

171005

3XR100 / 3XR000

THREE WAY DIVERTER VALVE WITH SHUT OFF ROUGH-IN





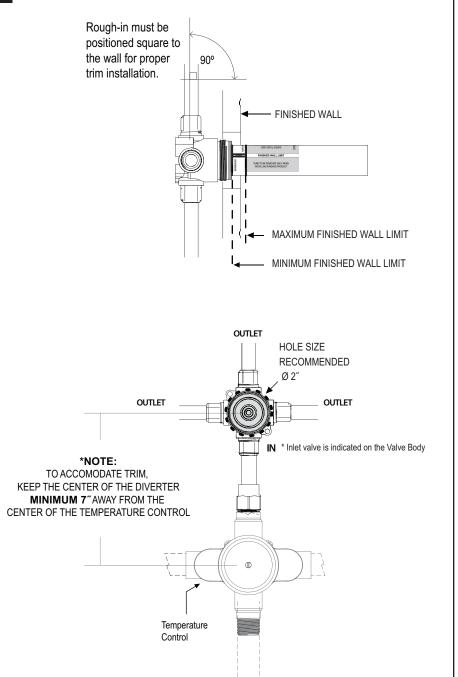


3XR100 3XR000

CONTACT US:

If you need assistance with installation, replacement parts or have any questions regarding your Rubinet product, please call a Customer Service representative at: 905-851-6781 toll free 1-800-461-5901 or visit www.rubinet.com REMOVAL OF FIXTURE:

Always turn the water supply off before removing the existing faucet or disassembling a valve. Open both faucet handles to relieve water pressure and to ensure that the water has been successfully turned off.



* PROTECTIVE COVER MUST NOT BE REMOVED WHEN PLASTERING AND/OR TILING.

THREE WAY DIVERTER VALVE WITH SHUT OFF ROUGH-IN

3XR100 / 3XR000

