

#### **Features**

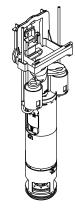
 For use with the K-18829 2" x 4" in-wall tank and carrier system

### **Required Products/Accessories**

For wall-mount installation K-18829 2" x 4" In-wall tank and carrier system

### **Recommended Products/Accessories**

K-23251-F Flush actuator plate K-23252-F Dual-flush actuator plate



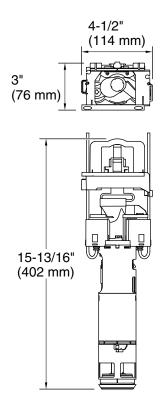
Codes/Standards ASME A112.19.5/CSA B45.15

# **KOHLER® One-Year Limited Warranty**

See website for detailed warranty information.









All product dimensions are nominal.

Toilet type: In-wall mount

Waste Outlet: Wall

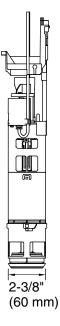
Flush type: Gravity washdown

Water Consumption

Full: 1.6 gpf (6 lpf)

## **Fixture Supply Requirements**

Max static pressure: 80 psi (551.6 kPa)



### **Notes**

Install this product according to the installation instructions.

