

Mariposa® 5.5' Whirlpool Bath K-1224-RAW

Features

- Bask® heated surface creates spa-like relaxation with soothing warmth on your back, shoulders, and neck.
- Three heat settings allow you to customize the surface temperature.
- Single-speed whirlpool offers performance and value, with 5 fully adjustable jets.
- Hydromassage flow and direction can be controlled at each jet.
- Hourglass shape adds style and elegance to your bathroom.
- Integral apron.
- Integral flange helps prevent water from seeping behind wall and simplifies alcove installation.
- Textured bottom surface
- Right-hand drain.

Material

Acrylic

Hydrotherapy

Whirlpool

Installation

Three-wall alcove.

Additional Hydrotherapy Options

- Soaking Bath 1229-RA
- Soaking Bath + Bask heated surface 1229-RAW
- BubbleMassage air bath 1224-GRA
- VibrAcoustic 1224-VBRA
- VibrAcoustic + Bask heated surface 1224-VBRAW
- Whirlpool 1224-RA
- Whirlpool + heater 1224-HR
- Whirlpool + Bask heated surface 1224-RAW

Recommended Products/Accessories

K-1234 Removable Apron

K-7166-AF Bath Drain

K-7213 27" Cable Bath Drain

K-7214 27" Cable Bath Drain

K-9695 5-Jet Trim Kit

K-24916 Wireless Music Kit

K-37380 30" Rough-in Cable Bath Drain

K-37383 30" Rough-in Cable Bath Drain



Codes/Standards

ASME A112.19.7/CSA B45.10 CSA B45.5/IAPMO Z124 ASTM E162 ASTM E662 UL 1795

KOHLER® Plastic Baths and Receptors Lifetime Limited Warranty KOHLER® Hydrotherapy Components Five-Year Limited Warranty

See website for detailed warranty information.

Available Colors/Finishes

Color tiles intended for reference only.

Color	Code	Description
	0	White
	96	Biscuit
	47	Almond
	NY	Dune
18.0	G9	Sandbar





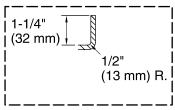
Mariposa®

5.5' Whirlpool Bath

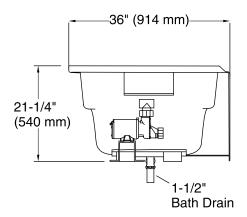
K-1224-RAW

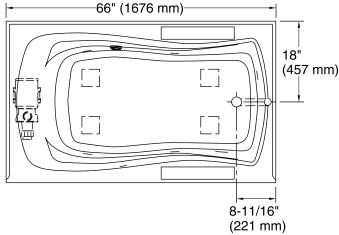
No change in measurements if connected with drain illustrated. (K-7161-AF)

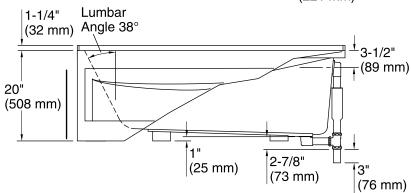
Recommended Faucet Location



Integral Flange Detail







Required Electrical Service

One dedicated circuit required, protected with Class A Ground-Fault Circuit-Interrupter (GFCI). Outside North America, this device may be known as a Residual Current Device (RCD).

Pump, Heated Surface:

120 V, 15 A, 60 Hz

Technical Information

All product dimensions are nominal.

Installation: Three-wall alcove

Drain location: Right

Basin area, bottom: 48" x 24" (1219 mm x 610 mm) Basin area, top: 59" x 30" (1499 mm x 762 mm)

Weight: 116 lbs (52.6 kg)
Minimum floor load: 42 lbs/ft² (205.1 kg/m²)

Water depth: 14" (356 mm)
Water capacity: 67 gal (253.6 L)

Electrical component Pump: 120 V, 7 A, 60 Hz

rating: Heated Surface: 120 V, 0.5 A, 60 Hz, 65

W

Pump speed: Single

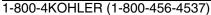
Minimum flat for door: 1-15/16" (49 mm)

Notes

Measure your actual product for rough-in details. Install this product according to the installation instructions.

The hot water supply should be 70% of the capacity of the bath or greater. Installations will vary.

If installing a rim-mount faucet, make sure there is no interference above or below the deck before drilling any holes.



Kohler Co. reserves the right to make revisions without notice to product specifications. For the most current Specification Sheet, go to www.kohler.com. 9-7-2019 06:17 - US/CA

